## Tāmaki Makaurau Student voice (2020-2021)<sup>7</sup>

Students in Tāmaki Makaurau enjoy using their home language at school Secondary school Māori and Pasifika students valued teachers who related to and support them

Students learn better when their culture is valued and brought into the classroom

Are we listening to our students?

"Sometimes I get to speak Samoan to last vear's teacher... makes me feel comfortable and easy to think about it" (11- vear-old)

"I really like using Tongan [at school] because it makes us feel confident about our language and not too shy to talk about it" (9- year-old)

References

- 1 Statistics New Zealand (2022)
- 2 Census (2018). Statistics New Zealand (2022)
- 3 COMET Te Wero Campaign (2020)
- 4 UNICEF Office of Research (2018). 'An Unfair Start: Inequality in Children's Education in Rich Countries', Innocenti Report Card 15, UNICEF Office of Research - Innocenti, Florence.
- 5 Education Counts. Ministry of Education (2022)

### wanted me to do well in his class and that showed me he cared and he really tried to connect with me as a student" (Year 13)

"I knew that he

"...he gets to know his students as people, not just students. He gets to know their personal life, their interests, and hobbies, and what they do outside of school, not just how they learn in class" (Year 13)

"If you can make your students feel like they have a sense of belonging, and you can connect with their culture - that will go a long way" (Māori & Samoan school-leaver)

"...she's really interested in Te Ao Māori and it's good to hear things about Te Ao Māori from a Pākehā perspective... she's on my back always wanting me to do my best and she knows my best..." (Year 13)

6 Te Whāriki Online retrieved from https://tewhariki.tki.org.nz/ 7 Te Hononga Akoranga Student Voice Campaign (2020-2021)

- 8 Infometrics (2022)
- 9 Inclusion and Education: All means all, UNESCO (2020) 10 General Social Survey (2021). Statistics New Zealand

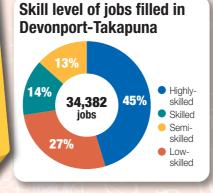
Background provided by the students of Wesley primary School (2020)

# **SKILLS AND WORK**

Labour force in Devonport-Takapuna (2021)8

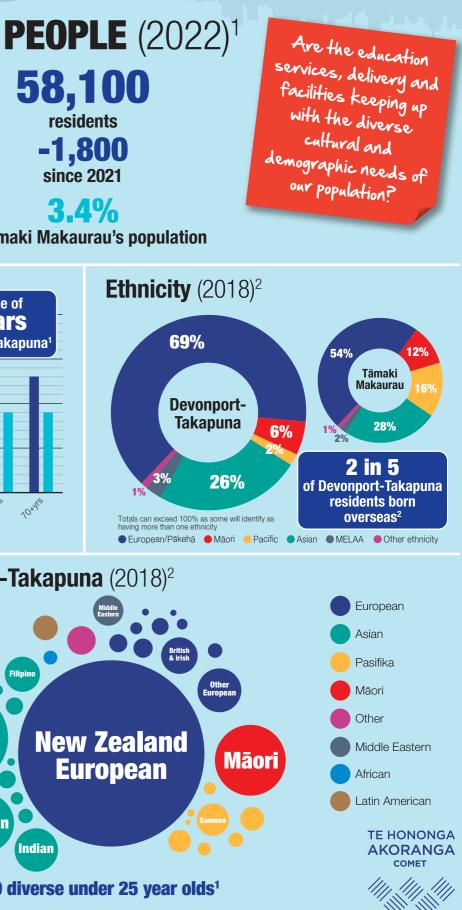
34,382 filled iobs (+0.6% since 2020)

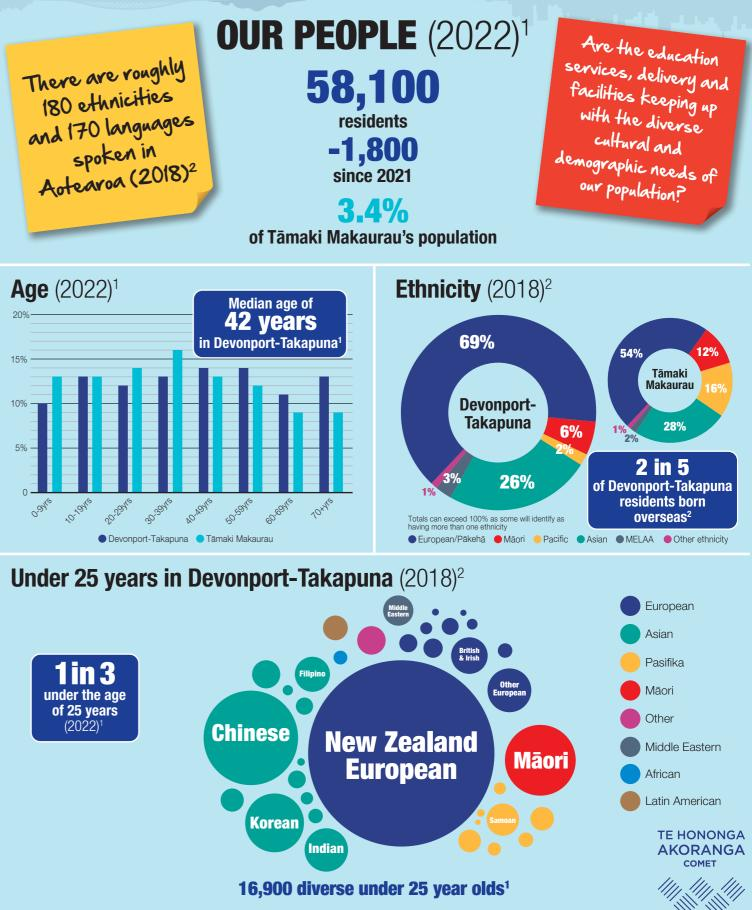
Areas with more high-skilled jobs generally provide a higher standard of living, which helps them retain existing residents as well as attract new skilled workers to the area

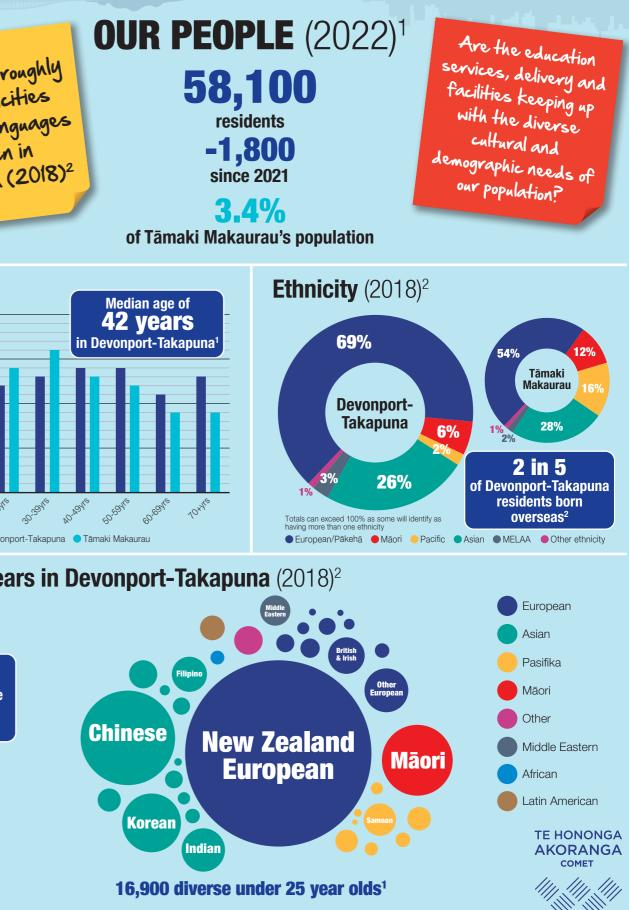


Top 10 industries that
created the most jobs
(2020-2021)

Industry Job increases	
Health Care & Social Assistan	ce <b>479</b>
Property Operators & Real Estate Services	157
Construction Services	140
Finance	93
Telecomms, Internet & Library Services	86
Central Gov Admin, Defence & Safety	79
Transport Equipment Manufacturing	50
Wholesale Trade	44
Postal, Courier & Warehousing Services	33
Arts & Recreation Services	20







## **DEVONPORT-TAKAPUNA** A SNAPSHOT OF EDUCATION, LEARNING AND SKILLS 2022

